doi:10.1017/S0003055412000433

Tying Your Enemy's Hands in Close Races: The Politics of Federal Transfers in Brazil

FERNANDA BROLLO University of Alicante TOMMASO NANNICINI Bocconi University

This article uses a regression discontinuity design in close electoral races to disclose purely political reasons in the allocation of intergovernmental transfers in a federal state. We identify the effect of political alignment on federal transfers to municipal governments in Brazil, and find that—in preelection years—municipalities in which the mayor is affiliated with the coalition (and especially with the political party) of the Brazilian president receive approximately one-third larger discretionary transfers for infrastructures. This effect is primarily driven by the fact that the federal government penalizes municipalities run by mayors from the opposition coalition who won by a narrow margin, thereby tying their hands for the next election.

n a federal state, transfers from the central government to local governments are crucial ingredients both for the efficient provision of public goods and for political competition. Several theoretical and empirical studies have documented that the allocation of intergovernmental transfers responds to the incentives of politicians. Although federations usually adopt rules aimed at sheltering the distribution of central transfers from political distortions, elected officials have significant discretion in using transfers to cultivate swing voters, reward core supporters, or build political alliances.¹

Theoretical models provide contrasting explanations for politically motivated transfers. On one hand, politicians may use transfers to increase their reelection probability by targeting swing voters (see Lindbeck and Weibull 1987). On the other hand, politicians may use transfers to reward core supporters (see Cox and McCubbins 1986).² Yet, as far as local governments can claim some political credit for the resources they

Fernanda Brollo is Assistant Professor, Department of Economics, University of Alicante, 03690 San Vicente del Raspeig, Alicante, Spain (fernanda.brollo@merlin.fae.ua.es).

Tommaso Nannicini is Assistant Professor, Department of Economics, Bocconi University; also Research Affiliate–IGIER, Milan, and Research Fellow–IZA, Bonn; Via Rontgen, 1 – 5th Floor, Office D1.16, 20136 Milan, Italy (tommaso.nannicini@unibocconi.it).

We thank Alberto Alesina, Filipe Campante, Claudio Ferraz, Giovanni Mastrobuoni, Carlos Pereira, and seminar participants at ASSET 2010 Alicante, Bristol University, EIEF Rome, Erasmus University Rotterdam, Econometric Society World Conference 2010 Shangai, IGIER-Bocconi, LACEA 2010 Medellin, LSE-NYU Conference on Political Science and Political Economy 2010, MIT Political Economy breakfast, NBER Political Economy Public Finance workshop 2010, NYU Politics, ParisX, Petralia workshop 2010, Porto Cervo workshop 2010, PUC Rio, RES 2011 London, Universidad del Rosario Bogotà, and Universitat Autonoma de Barcelona for their extremely helpful comments. All errors are ours and follow a random walk. F. Brollo acknowledges financial support from the Spanish "Ministerio de Ciencia y Tecnología" and Feder Funds (project SEJ-2007-62656); T. Nannicini acknowledges financial support from the European Research Council (Grant No. 230088).

receive, the central government may also use transfers to favor (political) friends or to punish (political) enemies at the local level. As a result, political alignment between higher and lower layers of government can be expected to increase the amount of transfers.

We frame this intuition into a simple model, where the central government (or president) allocates transfers to municipal governments with a twofold goal: (i) to directly please voters and (ii) to increase the winning probability of aligned candidates who, once elected, can be important allies, either for rent seeking or vote seeking in future presidential elections. If voters are partly unable to distinguish the source of transfers and political credit spillovers occur in favor of municipal governments, aligned municipalities end up receiving more transfers, as the president attempts to either help aligned mayors get re-elected or hamper the reelection prospects of unaligned mayors. Moreover, among aligned municipalities, those for which the incumbent won by a narrow margin receive more because in such municipalities, larger municipal revenues can make a difference for future electoral outcomes. Similarly, unaligned municipalities whose incumbent won by a narrow margin receive less because the president wants to tie the hands of his or her political enemies in the next electoral race.

Our framework differs in two main ways from standard models of resource allocation across multiple districts. First, most models envision candidates promising benefits in the runup to an election (e.g., see Dixit and Londreagan 1998, Myerson 1993). In contrast, we focus on the actual allocation of benefits to incumbent mayors before the next election. Second, our model assumes that delivered benefits simultaneously affect two levels of electoral competition, both the reelection campaigns of local mayors and—eventually—the president's reelection campaign. Given that the allocation of transfers occurs with the knowledge of the

with presidential campaigning in the U.S. (Stromberg 2008) and the quality of politicians in Italy (Galasso and Nannicini 2011). In contrast, Larcinese, Rizzo, and Testa (2006) find support for the "core supporters" hypothesis in the allocation of the U.S. federal budget, as states that heavily supported the president receive more funds.

¹ Using Cox's (2009) taxonomy, distributive politics in a federal state may respond to the goals of "persuasion" of unattached voters, "mobilization" of attached voters, or "coordination" among parties.

² The "swing voters" hypothesis with respect to intergovernmental transfers has received empirical support for Albania (Case 2001) and Sweden (Johansson 2003). Looking at different outcomes, the share of unaligned voters has been shown to be positively correlated

past outcomes of mayoral races, the central government can discriminate against municipalities where the president's coalition has narrowly lost, in a way that is not possible in the models focusing on promised benefits.

From an empirical perspective, every attempt to estimate the causal impact of political alignment on the amount of federal transfers is clearly complicated by endogeneity issues. Without a credible source of exogenous variation in political alignment, the empirical correlation between alignment and transfers (if any) can be completely driven by socio-economic factors influencing both dimensions. To solve this problem, we use Brazilian data and adapt the regression discontinuity (RD) design in close electoral races pioneered by Lee (2008). We identify the impact of "political alignment" between the local mayor and the Brazilian president on the amount of federal transfers allocated to each municipality by comparing places where the candidate aligned with the president barely won with places where the candidate aligned with the president barely lost.³

As shown by Caughey and Sekhon (2011) and others for the U.S., close elections are sometimes prone to manipulation by incumbents, or by (ex ante) strong candidates who are more likely to win by a narrow margin than other candidates. In our setup, however, aligned and unaligned candidates have the same probability to be the incumbent, and statistical tests on the density and covariate balance in close races show that neither aligned nor unaligned candidates are able to manipulate narrow victories. As a result, in our setting, the RD design delivers a clean source of exogenous variation in political alignment for mixed-candidate elections decided by a narrow margin of victory.

Our empirical results show that, in razor-close elections, municipalities with a mayor affiliated with the coalition of the Brazilian president receive about one-third larger (discretionary) transfers for infrastructure during the last two years of the mayoral term, that is, when the next municipal elections are approaching. During the first two years of the term, when federal elections are approaching, no evidence exists of political distortions in the allocation of transfers. This result is consistent with the notion that political credit spillovers exist: As opportunistic transfers take place in proximity to municipal rather than federal elections, local politicians seem to appropriate a sizable share of the political credit accruing from increased municipal revenues.⁴ We also show that political alignment has

a positive impact on the incumbent mayor's reelection

of political alignment on the allocation of transfers, our RD design improves internal validity by controlling for omitted factors that are likely to interact with previous results. Furthermore, by comparing close versus safe electoral races, our setup offers additional insights into the interaction between the degree of political competition and politically motivated transfers. Of course, the relationship between the margin of victory of the aligned candidate and the amount of transfers is potentially correlated with omitted factors as we move away from elections decided by a margin close to zero. This caveat notwithstanding, our results show that the effect of political alignment on transfers in close races is driven primarily by a sizable cut in transfers to unaligned municipalities. In other words, evidence exists that the federal government penalizes municipalities ruled by mayors who belong to the opposition coalition and won by a narrow margin (what we call the "tying hands" effect). Instead, we find no evidence that the federal government targets the aligned municipalities with a mayor who won by a narrow margin. On the contrary, among aligned municipalities, the political strongholds of the president's coalition tend to receive larger transfers. Thus our results show a strategic component of distributive politics that has received less attention in the previous literature, namely, the fact that (common) central resources are used to punish political enemies and not just to reward political friends at the local level.

LITERATURE REVIEW

Our study contributes to a large body of empirical literature that has attempted to estimate the impact of political alignment on the allocation of central transfers. Most early studies tackled the endogeneity issue mentioned in the previous section with a "selection on observables" assumption; that is, they control for different measures of the normative and political determinants of transfers. In the U.S., Grossman (1994) finds that the similarity of party affiliation between federal and state politicians increases grants to a state; Levitt and Snyder (1995) show that the share of democratic voters is an important predictor of federal transfers to a district, especially in years of democratic control in Congress. In Australia, Worthington and Dollery (1998) also detect some tactical distribution of grants. However, this approach is likely to suffer from the problem of omitted bias.

Recent studies improved on the previous literature by using panel estimators that control for time-invariant confounding factors at the local level. For the U.S., Berry, Burden, and Howell (2010) use a large panel data set of federal outlays and, in a fixed-effect

political credit spillovers seems to vary with both the institutional context and the degree of political competition.

and on the president's future share of votes, but these results are less robust.

Although we are not the first to estimate the impact

³ Consistent with the Brazilian multiparty system, we measure political alignment with respect to both the government coalition and the political party of the president at the federal level.

⁴ With respect to contested credit claiming in distributive politics, see Shepsle et al. (2009), who show that members of the U.S. House and Senate delegations within each state must share the credit for appropriations that originate in their chamber with delegation members in the other chamber. Instead, Kriner and Reeves (2012) find that voters reward incumbent presidents (or their party's nominee) for increased federal spending in their communities, and that this relationship is stronger in battleground states. Thus the relevance of

setup, show that districts and counties receive more money when their legislators are affiliated with the president's party.⁵ For Spain, Solé-Ollé and Sorribas-Navarro (2008) implement a difference-in-differences strategy across both time and grantors, and show that municipalities aligned with the two upper-tier governments receive more grants than unaligned municipalities. For India, Arulampalam et al. (2009) find that aligned states receive larger central transfers, especially if they are swing states. For Portugal, Veiga and Pinho (2007) find evidence of distortions favoring municipalities ruled by the prime minister's party during the early years of democracy, but not afterwards.

Yet, unobservable confounding factors might be time varying as well. For example, the occurrence of an international economic crisis could swing a large fraction of voters in export-oriented regions toward a given political party and, at the central level, the same party could decide to favor these regions because of its policy preferences rather than tactical motivations. In this respect, the RD strategy of our study improves internal validity with respect to the existing literature because it accommodates for both time-invariant and time-varying confounding factors.

Our study also relates to recent empirical literature on the political economy of local public finance in Brazil. Sakurai and Menezes-Filho (2008) show that larger capital expenditures in the years preceding elections (and current expenditures in election years) favor an incumbent's reelection chances. Accordingly, Sakurai and Menezes-Filho (2011) detect larger municipal outlays (and lower taxes) in election years. Brollo et al. (2010) and Litschig and Morrison (2010) find that federal transfers decided by a deterministic rule based on population size increase an incumbent's reelection probability. Caselli and Michaels (n.d.) and Monteiro and Ferraz (2010) find that oil windfalls produce a positive incumbency advantage at the municipal level. Mattos and Franca (2011) find that local public employment fosters income concentration.

Regarding the potential determinants of the allocation of federal transfers, some studies emphasized the notion that such benefits may help build coalitions in congress (e.g., see Alston and Mueller 2006; Ames 2001; Figueiredo and Limongi 2000; Pereira and Mueller 2002) or the notion that members of parliament may use them strategically to reinforce their political career prospects (e.g., see Samuels 1998). Our findings are consistent with these previous results, as we focus on one additional determinant of distributive politics, namely, partisan alignment between different layers of government.

THEORETICAL PRELIMINARIES

To set the stage for the empirical analysis, we develop a simple model in which a central government allocates transfers to local governments to maximize both citizens' goodwill toward itself and the political capital represented by aligned mayors, who are valuable allies in terms of vote seeking during federal elections and rent seeking on behalf of the party at the local level. Our model does not develop a general theory of the political allocation of transfers in a federal state; nonetheless, it provides the following: (i) a sharp theoretical definition of the causal effect identified by the RD design (that is, the impact of political alignment on transfers in close elections) and (ii) a nonexhaustive theoretical framework for the interpretation of the correlation between transfers and the degree of political competition between aligned and unaligned candidates.

A Simple Model

Consider the (political) maximization problem of a central government (or president) that must choose the amount of federal transfers τ_i to allocate to each local government i = 1, ..., N. The president's objective function is made up of two (political) benefits. First, the general goodwill of the citizens in every municipality i toward the central government: $U(\tau_i)$, where U' > 0, U'' < 0. Second, the likelihood that municipality i is run by a mayor aligned with the central government, because either local politicians are important opinion leaders and may be useful allies in the next presidential campaign or they may engage in rent-seeking activities for the president (such as collecting money to finance the party or developing established relationships with organized interests). Thus, if the future margin of victory of the mayoral candidate aligned with the president is positive, the central government increases its political capital by a positive (fixed) amount R.6 However, the relative weight of the two benefits depends on whether voters give political credit for the increased municipal revenues to the central government or to the mayor. Accordingly, we define $\theta \in [0, 1]$ as the political credit spillovers accruing to the incumbent mayor: If $\theta = 0$, then the central government can claim full credit for τ_i ; if $\theta = 1$, then all of the credit goes to the municipal government.

The president's objective function can be expressed as

$$\max_{\tau_i} \left\{ (1 - \theta) \sum_i U(\tau_i) + \sum_i R \cdot Pr[MVP_i > 0] - \sum_i C(\tau_i) \right\},$$
(1)

⁵ Also for the U.S., Larcinese, Rizzo, and Testa (2006) study the allocation of the federal budget and show that states whose governors belong to the president's party receive more funds. Martin (2003) shows that Republican areas receive less federal money from a Congress controlled by democrats. Balla et al. (2002) show that majority party members can obtain more earmarked funds for higher education. Gordon (2009) detects a partisan bias in the prosecution of officials under federal corruption laws.

⁶ Allowing *R* to depend on the amount of transfers received by the mayor does not affect the main Proposition 1 below, whereas the results of Proposition 2 depend on functional form assumptions.

where MVP_i is the future margin of victory of the mayoral candidate aligned with the president and $C(\tau_i)$ captures the opportunity cost of allocating τ_i , where C'>0, C''<0. We assume the cost function for i to be independent of what happens for $j\neq i$. This assumption is in line with the Brazilian institutions and evidence that we describe in the next section, because the discretionary transfers of our analysis are a very small fraction of the federal budget and are highly volatile across years. Therefore it is plausible that the central government can meet the requests of every municipality independently of one another; however, of course, meeting each individual request comes at the opportunity cost of either increasing taxation or decreasing expenditure for other items of the budget.

The crucial mechanism is that, in Equation (1), federal transfers also affect the margin of victory of the aligned candidate. In particular, we assume that transfers increase the electoral prospects of the incumbent mayor's political party. Thus, if the incumbent is aligned with the president $(P_i = 1)$, τ_i will increase the future margin of victory of the aligned candidate, and vice versa if the incumbent is unaligned $(P_i = 0)$:

$$MVP_i = \rho MVP_i^0 + \epsilon_i + \theta(2P_i - 1)f(\tau_i), \qquad (2)$$

where MVP_i^0 is the margin of victory of the aligned candidate in the previous election; the parameter ρ captures persistence in electoral outcomes (attributable to either voters' ideological bias or incumbency advantage), and $\epsilon \sim N(0, \sigma^2)$ is a normally distributed random shock. The function $f(\tau_i)$ translates federal transfers into votes for the incumbent, with f' > 0, f'' < 0. As long as political credit spillovers exist ($\theta > 0$), transfers help either the aligned candidate if $P_i = 1$ or the unaligned candidate if $P_i = 0$. The winning probability of the aligned candidate can be expressed as

$$Pr[MVP_i > 0] = \Phi\left[\frac{\rho MVP_i^0 + \theta(2P_i - 1)f(\tau_i)}{\sigma}\right],$$
(3)

where $\Phi[.]$ is the cumulative distribution function of the standardnormal.

Equilibrium transfers. The first-order condition of the president's maximization is

$$(1 - \theta)U'(\tau_i) + \frac{R\theta(2P_i - 1)f'(\tau_i)}{\sigma}\phi$$

$$\times \left[\frac{\rho MVP_i^0 + \theta(2P_i - 1)f(\tau_i)}{\sigma}\right] - C'(\tau_i) = 0, \quad (4)$$

where $\phi[.]$ is the density function of the standard normal. Moreover, note that by definition, $P_i = 1$ if $MVP_i^0 > 0$ and $P_i = 0$ if $MVP_i^0 < 0$. From this condition, we derive a set of testable predictions for the direction and size of politically motivated transfers.

If no political credit spillovers exist $(\theta = 0)$ or if transfers cannot affect elections (because MVP_i^0 tends to either $+\infty$ or $-\infty$), the central government simply weighs the marginal benefit of citizens' goodwill against the marginal cost of τ_i , resulting in the (politically) optimal amount of transfers τ^* in the absence of tactical redistribution, such that $(1 - \theta)U'(\tau_i^*) = C'(\tau_i^*)$. Things change if $\theta > 0$ and $MVP_i^0 \in [-1, 1]$. In this case, the central government chooses τ_i by looking at the additional marginal benefit or cost of influencing the next municipal election. The second term on the lefthand side of Equation (4) is either positive if $P_i = 1$ or negative if $P_i = 0$. In other words, at the zero threshold $(MVP_i^0 = 0)$, a sharp jump occurs in the maximization problem of the president, as the marginal cost of sending money to an unaligned incumbent suddenly becomes the marginal benefit of sending money to an aligned incumbent. This phenomenon implies a strong and positive impact of political alignment on transfers in close races.

Proposition 1. The local average treatment effect (ATE) of political alignment on transfers is positive at $MVP_i^0 = 0$. That is, $\lim_{MVP_i^0 \downarrow 0} \tau_i - \lim_{MVP_i^0 \uparrow 0} \tau_i > 0$.

Proposition 1 highlights the peculiar theoretical content of the causal effect of political alignment on transfers in razor-close elections, which represents an upper bound for the average effect in all races. Furthermore, it is easy to show that politically motivated transfers are a decreasing function of the past margin of victory of the aligned candidate on both sides of the zero threshold.

Proposition 2. The amount of politically motivated transfers is a decreasing function of MVP_i^0 on either side of the threshold $MVP_i^0 = 0$. That is, $\partial \tau_i / \partial MVP_i^0 < 0$.

The intuition for this result follows from the persistence of electoral outcomes: When $MVP_i^0 < 0$, the

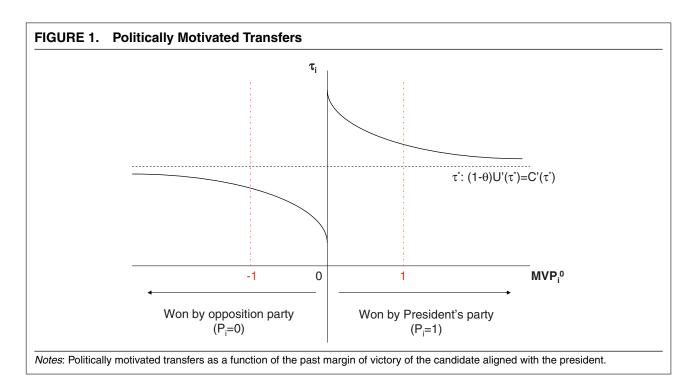
 $[\]overline{{}^7}$ From an econometric point of view, this is equivalent to assuming that the stable unit treatment value assumption (SUTVA) holds, as the outcome (federal transfers) of i depends on the treatment (political alignment) of i but not on the treatment of $j \neq i$. Although this assumption is untestable and would be violated for a fixed budget, we believe that the small size and the volatility of the transfers we study for Brazil reinforce the plausibility of the SUTVA.

⁸ The normality assumption simplifies notation, but it is not required by Proposition 1 below; Proposition 2 only requires a random shock distributed with a decreasing density on either side of zero.

⁹ The assumption that larger transfers from the central government or larger revenues from oil royalties increase the reelection probability of the incumbent mayor (or party) is corroborated by many empirical studies on Brazil: e.g., see Brollo (2008); Brollo et al. (2010); Caselli and Michaels (n.d.); Litschig and Morrison (2010); Monteiro and Ferraz (2010). The same assumption holds in other countries such as Uruguay (see Manacorda, Edward, and Vigorito 2011) and Spain (see Solé-Ollé and Sorribas-Navarro 2008).

¹⁰ The proof of Proposition 1 is straightforward, but we sketch it in the supplemental Online Appendix (available at http://www.journals.cambridge.org/psr2012016).

¹¹ To obtain interior solutions, we implicitly assume that the first-order condition in Equation (4)—evaluated at $P_i = 0$, $\tau = 0$, and $MVP_i^0 = 0$ —is strictly positive. The proof of Proposition 2 follows from the implicit function theorem and is sketched in the supplemental Online Appendix.



president penalizes unaligned municipalities lost by a narrow margin because, especially there, transfers will make a difference in the next election. Similarly, when $MVP_i^0 > 0$, the president favors aligned municipalities won by a narrow margin. ¹²

Comparative statics. The model also delivers comparative statics results, as the size of the causal impact of political alignment on transfers in close elections depends on the model's parameters. The local ATE at zero increases if the value of political capital (R)increases. In fact, by the implicit function theorem, $\partial \tau_i / \partial R > 0$ if $P_i = 1$; and $\partial \tau_i / \partial R < 0$ if $P_i = 0$. Similarly, it is easy to see that the ATE increases if the variance of the random shock (σ^2) decreases. With a slight abuse of notation, we can also state that the ATE increases if the marginal impact of transfers on votes, i.e., their effectiveness $f'(\tau_i)$, increases. Assuming f(.) to be linear, for instance, delivers the same comparative statics result obtained on R for the political effectiveness of transfers. The impact of political credit spillovers, as captured by θ , is instead unclear, because the relationship between θ and the optimal transfers turns out to be ambiguous.

Identification

The close-race RD design setup (Lee 2008) is particularly suited to take the previous predictions to the

data and estimate the causal effect of political alignment on the amount of (discretionary) federal transfers. Define $\tau_{it}(1)$ as the potential transfers received by municipality i during term t if the mayor is politically aligned with the president, and $\tau_{it}(0)$ as the potential transfers of the same municipality if the mayor is not aligned with the president. The variable P_{it} defines political alignment. The observed outcome is thus $\tau_{it} = P_{it} \cdot \tau_{it}(1) + (1 - P_{it}) \cdot \tau_{it}(0)$. The estimand of interest is the ATE, $E[\tau_{it}(1) - \tau_{it}(0)]$, defined over some subpopulation of interest.

Define W_i as municipality-specific covariates (including state fixed effects), X_{it} as (time-varying) mayoral characteristics, and δ_t as term fixed effects. In the ordinary least squares (OLS) model,

$$\tau_{it} = \alpha + \pi P_{it} + W_i' \beta + X_{it}' \phi + \delta_t + \varepsilon_{it},$$
 (5)

the estimated $\hat{\pi}$ generally provides a biased estimate of the ATE as long as towns with different unobservables that affect federal transfers self-select into political alignment.

Instead, a difference-in-differences estimator can control for time-invariant confounding factors through municipality fixed effects γ_i :

$$\tau_{it} = \alpha + \pi P_{it} + X'_{it} \phi + \gamma_i + \delta_t + \varepsilon_{it}.$$
 (6)

However, in this model, $\hat{\pi}$ may also fall short of providing an unbiased estimate of the ATE because unobservable confounding factors may also vary over time.

To address the presence of both time-invariant and time-varying confounding factors, we implement an RD strategy in the spirit of Lee (2008) and compare municipalities for which the aligned candidate barely won with municipalities for which the aligned

 $^{^{12}}$ The theoretical results summarized in Proposition 1 and Proposition 2 are graphically shown in Figure 1, where the optimal amount of politically motivated transfers to municipality i is expressed as a function of the past margin of victory. There, the dashed horizontal line represents τ^* and the solid lines on the two sides of zero depict the politically optimal transfers as a function of MVP_i^0 . The sharp jump at zero is the local ATE of political alignment in razor-close elections.

candidate barely lost.¹³ Specifically, we calculate the margin of victory of the mayoral candidate aligned with the president in each municipality i and term t (MVP_{it}): At the threshold $MVP_{it} = 0$, political alignment P_{it} sharply changes from 0 to 1.¹⁴

MVP_{it} is viewed as a random variable depending on both observable and unobservable political factors, as well as on random events on election day (the shock ϵ_i in our model). Lee (2008) shows that identification requires that, for each political candidate, (i) the probability of winning is never equal to 0 or 1 and (ii) the probabilities of winning or losing the election by a narrow margin are identical.¹⁵ All factors that are crucial in deciding electoral outcomes (such as campaign financing, ideology, or the unobservable valence of candidates) are not a threat to identification, as long as random events also play a minor role. In other words, electoral outcomes depend on both predictable elements and random chance, but the latter is crucial only when the race is close. Thus the ATE in close elections is defined as

$$E[\tau_{it}(1) - \tau_{it}(0)|MVP_{it} = 0] = \lim_{\epsilon \downarrow 0} E[\tau_{it}|MVP_{it} = \epsilon]$$
$$-\lim_{\epsilon \uparrow 0} E[\tau_{it}|MVP_{it} = \epsilon]. \tag{7}$$

Equation (7) delivers a direct test of Proposition 1, and we expect this effect to be positive and larger than the average effect in all races. This ATE is local and cannot be extrapolated to the entire population without additional homogeneity assumptions. ¹⁶

Recent empirical literature shows that elections for U.S. Congress do not always meet these conditions. In particular, Caughey and Sekhon (2011) show that close U.S. House elections during 1944–2008 are prone to manipulation, as bare winners and bare losers are significantly different from each other. ¹⁷However, this

criticism of the close-race RD design does not directly apply to our setup. Unlike in the original framework, the running variable of our strategy is not the margin of victory *per se*, but the margin of victory of the aligned candidate. As a result, we do not compare winners and losers but instead municipalities in which the aligned versus unaligned candidate won. For instance, the validity of our identification strategy is not affected by the possibility that incumbents are more successful in close races, as long as incumbents aligned with the president have the same probability of running for reelection as incumbents from the opposition coalition. This phenomenon is indeed the case in Brazil, as we discuss in the section devoted to the empirical results.¹⁸

Nonetheless, the U.S. literature points to the fact that every close-race RD design must be validated on a case-by-case basis to show that no political actor is able to sort just above the zero threshold defined by the relevant margin of victory. In our case, we need to show that neither aligned nor unaligned candidates have a higher probability to win in close elections. In the section devoted to the empirical results, we present a vast array of density and balance tests of covariates to support this claim.

Estimation

Various methods are available to estimate the local ATE expressed in Equation (7). We first apply a spline polynomial approximation of order p in MVP_{ii} :

$$\tau_{it} = \sum_{k=0}^{p} \left(\rho_k M V P_{it}^k \right) + P_{it} \sum_{k=0}^{p} \left(\pi_k M V P_{it}^k \right) + \delta_t + \nu_s + \eta_{it},$$
(8)

where δ_t are term fixed effects and ν_s are state fixed effects. The estimated coefficient $\hat{\pi}_0$ identifies the ATE at zero, and we expect $\hat{\pi}_0 > 0$ to validate Proposition 1.

An additional advantage of Equation (8) is that the shape of the polynomial to the left of zero (captured by the estimated $\hat{\rho}_k$) and to the right of zero (captured by the estimated $\hat{\pi}_k$) can indirectly test Proposition 2, shedding light on the relationship between the level of political competition and discretionary transfers to the president's (political) friends or enemies. However, because the assignment to political alignment is endogenous as we move away from zero, this evidence ought to be interpreted with caution (that is, keeping in mind alternative mechanisms that might interact with the relationship between MVP_{it} and τ_{it}). The endogeneity of transfers away from zero does not affect

¹³ See also Lee, Moretti, and Butler (2004). Other applications of the close-race RD design include Brollo and Troiano (2012), Eggers and Hainmueller (2009), Ferreira and Gyourko (2009), Gagliarducci, Nannicini, and Naticchioni (2011), Hainmueller and Kern (2008), Pettersson-Lidbom (2008).

 $^{^{14}}$ This corresponds to MVP_i^0 in the theoretical model; we omit the superscript for the sake of simple notation. We use two different measures of political alignment according to either the government coalition or the political party of the president; see the next section for details.

¹⁵ These conditions are equivalent to the standard RD assumption that potential outcomes must be a continuous function of the running variable at the threshold (Hahn, Todd, and Van der Klaauw 2001).

¹⁶ Note that the fact that our model predicts that the central government can use transfers to target electoral races decided by a narrow margin does not violate the RD identification assumptions. In fact, in the real world, this strategy has two possible responses. First, the opposition coalition might reply by targeting the same races with its own political instruments (e.g., campaign time and money). Second, the opposition coalition might be constrained in its political instruments; in this case, the central government could shift the past close races in its favor but, still, other races will be decided by a narrow margin during the next electoral cycle. Indeed, ex-post close races are different from ex-ante close races, ensuring that the (local) assignment into treatment is as good as random.

¹⁷ In particular, candidates who won by a narrow margin—as opposed to those who lost by a narrow margin—are shown to be more likely to

be incumbent, to collect larger campaign contributions, and to be the predicted winners in preelection ratings. For more on manipulative sorting in razor-close electoral races in the U.S., also see Grimmer et al. (2011), Snyder (2005), Snyder, Folke, and Hirano (2011), and Vogl (2011).

¹⁸ Furthermore, recent work on the incumbency advantage in Brazilian municipalities (De Magalhães 2012) shows that the problem of manipulative sorting identified for the U.S. does not apply to Brazil.

the identification of the ATE in close races as long as the conditions previously stated are met.

As an alternative estimation method, we apply local linear regression, which restricts the sample to municipalities in the interval $MVP_{it} \in [-h, +h]$ and estimates the model:

$$\tau_{it} = \rho_0 + \rho_1 M V P_{it} + \pi_0 P_{it} + \pi_1 P_{it} \cdot M V P_{it} + \delta_t + v_s + \eta_{it},$$
(9)

where the optimal bandwidth h is selected as in Imbens and Kalyanaraman (2009).

Note that with the above estimators, close races do not need to be defined because we estimate the boundary points of two regression functions on either side of zero and the ATE is identified as the difference between these two points. As a result, close races are those with a margin of victory approaching zero at the limit. For the sake of transparency, we also show results for two alternative estimators, namely OLS in close intervals around zero: [-10;+10] and [-5;+5]. Here, close races are defined as elections for which the margin of victory is lower than 5% or 10% in absolute terms, respectively.

INSTITUTIONS AND DATA

Brazilian Political System

Brazil is a federal presidential democracy and has a multiparty system. The Brazilian territory is divided into 26 states and one federal district (Brasilia). Municipalities are the lowest layer of administrative division and are ruled by an elected mayor (Prefeito) and an elected city council (Camara dos Vereadores). Municipal governments are in charge of a relevant share of the provision of public goods and services related to education, health, and infrastructure projects. The president, governors, and mayors of municipalities with more than 200,000 eligible voters are directly elected through (runoff) majority rule, whereas mayors of municipalities with under 200,000 eligible voters are directly elected through plurality rule. The elections of the president, governors, and members of Congress all take place at the same time every four years, whereas all municipal elections are staggered by two years and also take place every four years.

The Brazilian party system is highly fragmented, and the composition of coalition governments at the federal level has constantly changed over time. In particular, the fragmentation of the party system increased in the late 1980s because of new legislation that eased the requirements for party organization and because of an exodus from the two largest parties at that time, PMDB (Partido do Movimento Democrático Brazileiro) and PFL (Partido da Frente Liberal). Currently, Brazil has

27 officially registered parties. In addition to PMDB and PFL, PT (*Partido dos Trabalhadores*) and PSDB (*Partido da Social-Democracia Brasileira*) are the most important of the parties.

The current president is Dilma Vana Rousseff Linhares, elected in October 2010 and affiliated with PT. After the 2010 parliamentary election, PT became the largest party in the Congress, and it rules some states and major cities. Former presidents were Luiz Inácio Lula da Silva, also affiliated with PT, elected in October 2002 and re-elected in October 2006, and Fernando Henrique Cardoso, from PSDB, elected in October 1994 and re-elected in October 1998. PSDB rules the two largest Brazilian states, Sao Paulo and Minas Gerais. However, PMDB was the largest party measured by number of mayors and by parliamentary seats in the 1990s and 2000s. Because of its relevance and median position, PMDB usually supports the federal government; indeed, it is a member of the current government coalition, also the case in both of Cardoso's mandates and in the second of Lula's mandates.

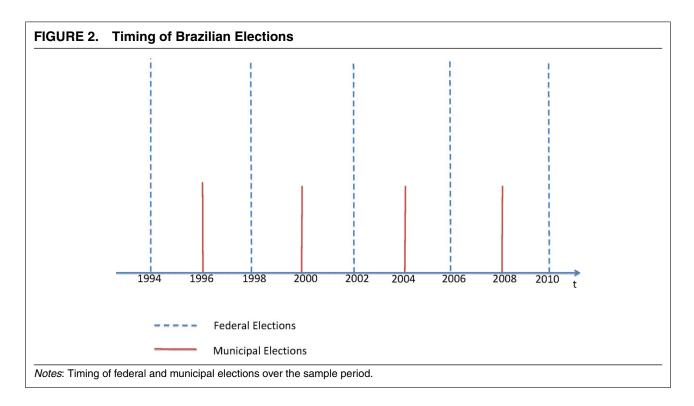
Brazil has a weakly institutionalized party system, with high electoral volatility, low levels of party identification in the electorate, fragmentation, and lack of strong ideological platforms. However, following the Constitution of 1988, all presidents have been able to build reasonably stable postelectoral government coalitions through several discipline devices, such as veto power on the main issues, special prerogatives on budget allocation (including federal transfers), and the strong power for parties' leaderships (see Figueiredo and Limongi 2000, Pereira and Mueller 2002). Although partisanship is relatively weak, most Brazilians who claim to identify with a party refer to either PT, which is Lula's party, or to PSDB, which is Cardoso's party (see Samuels 2006).

Role of the President in Allocating Federal Transfers

The resources of Brazilian municipalities come from (i) local revenues, such as service taxes, residential property taxes, and fines, and (ii) transfers from the federal, state, or other municipal governments. The most important source of municipal revenues is represented by federal transfers, which amount to an average of 65% of the municipal budget. Basically, two types of federal transfers exist: (i) constitutional automatic transfers, mostly unrestricted (Fundo de Participação do Municipios, FPM) or tied to education and health programs, and (ii) discretionary transfers (CONVÊNIO), mostly related to infrastructure projects. Municipal governments depend strongly on these federal transfers for their budgets, as tax revenues average only 5.5% of municipal total revenues. The remaining share of municipal revenues is from state transfers.

This study focuses on discretionary federal transfers devoted to infrastructure projects, which amount to approximately 15% of total municipal expenditure in infrastructures. The data source for these transfers is the *Finbra* data set from the Brazilian National Treasury

 $^{^{19}}$ We obtain similar results with OLS in the [-1;+1] interval, although in some cases we lose statistical significance because of the smaller sample size (available upon request).



(*Tesouro Nacional*), which codes them as *transferências* de capital. Infrastructure transfers are related to budget items that involve the construction of buildings or bridges, the paving of roads, the improvement of water and sewer systems, the purchase of ambulances, and so on. We focus on these transfers because the bulk of the other revenues are largely nondiscretionary.²⁰ Furthermore, these transfers are used to finance highly visible projects, that is, they are an ideal target for politicians willing to woo voters.

Although mayors must make some effort to apply for these discretionary transfers, the legislative and the executive play an important role in defining their precise allocation. The support of a federal deputy and the final consent of the president are crucial ingredients of the allocation mechanism. Effectively, the executive first drafts the annual budget law (Lei Orçamentária Anual), which is then subject to (individual or collective) amendments by legislators. In most cases, the municipalities receiving discretionary transfers are chosen by legislators attempting to bring the pork home, as the bulk of the proposed amendments include targeted benefits to local areas. However, there are limits to the number and value of the amendments that legislators can propose. The budget committee is in charge of authorizing the bill. After a period of discussion, congress votes for the budget law, which is then sent back to the president for the final decision. As the budget law is not mandatory in Brazil, legislators cannot use the threat of not approving it to force the executive to accept any type of request. Thus the president has a major role in

deciding the exact allocation of discretionary transfers. Municipal governments must also make some effort because a budgetary amendment can be executed only when an agreement between the municipality and the central government is signed.

At the end of the day, voters in a given municipality will receive discretionary infrastructure transfers depending on three factors: (i) the effort of their municipal administration; (ii) the interest of a federal deputy; and (iii) the interest of the president in executing the budget amendment. The president has the last word in the decision process and has many opportunities to influence the geographic allocation of infrastructure transfers, both in the construction of the budget law and in the implementation process. Therefore we follow the approach of Berry, Burden, and Howell (2010) for the U.S. and focus on the role of the president in the game of distributive politics.

Sample Selection and Variables of Interest

Brazil holds elections every two years. Federal elections and municipal elections take place separately; Figure 2 illustrates their exact timing. Our study encompasses federal governments in office during the three four-year terms from 1999 to 2002, from 2003 to 2006, and from 2007 to 2010, as well as municipal governments in office during the three four-year terms from 1997 to 2000, from 2001 to 2004, and from 2005 to 2008. Our baseline results consider federal transfers in the last two years of each mayoral term, that is, the per-capita amount of infrastructure transfers for the periods 1999–2000, 2003–2004, and 2007–2008. For transfers in 1999 and 2000, the president was Fernando Henrique Cardoso, whereas for transfers since 2003,

²⁰ As a falsification test, we also performed RD estimations on constitutional automatic transfers (FPM), detecting no effect of political alignment on their allocation (results available upon request).

the president was Luis Inácio Lula da Silva. The choice of the timing is motivated by the fact that we want to capture opportunistic transfers in proximity to municipal elections. Indeed, aggregate data show that, in the years of municipal elections, transfers are larger by about 75% with respect to their average value. However, as a second step, we also check whether opportunistic transfers take place in proximity to federal rather than municipal elections. Thus we build an alternative measure of federal transfers, referring to the first two years of each municipal term: 1997–1998, 2001–2002, and 2005–2006. In our data, federal transfers are measured in per-capita real values expressed in 2000 Brazilian *reais*.

For the treatment, we define two different variables capturing whether or not the municipality is politically aligned with the president. The first measure indicates whether the mayor belongs to a party in the federal government coalition, and the second measure indicates whether the mayor belongs to the president's party. Supplemental Online Appendix Table A1 (available at http://www.journals.cambridge.org/psr2012016) provides details on the political parties included in the government coalition year by year.

To implement our strategy in the Brazilian multiparty system, we must restrict the sample to municipalities for which only two (or at most three) candidates ran for mayor and one of them was politically aligned with the president. This restriction results from the fact that treatment assignment is considered as good as random only if the mayoral candidate aligned with the president had a fair chance of winning the election. In principle, one could also implement the RD strategy in all races in which one of the first two (or three) candidates was aligned with the president (irrespective of the total number of candidates). However, in this case, the sample selection depended on the electoral outcome of the aligned candidate and, therefore, on the RD running variable.²² Instead, in our RD design, sample selection only depends on pre-electoral variables, and races with the same margin of victory share the same total number of candidates.

Our sample selection procedure improves internal validity but comes at the price of lower external validity. Races with only two candidates amount to 51% of the total, whereas races with only three candidates amount to 31%, indicating that races with at most three candidates represent 82% of all municipal elections. If we further restrict the sample to elections in which the

aligned mayor belonged to the best candidates, we end up with a sample of two-candidate races that covers 42% (19%) of the total when we look at the president's coalition (party). With three-candidate races, we end up with a sample that covers 55% (28%) of the total when we look at the president's coalition (party). This means that, starting from the entire sample of 22,287 elections, we can implement our RD strategy in four distinct subsamples: (i) two-candidate races with respect to the president's coalition (5,723); (ii) two-candidate races with respect to the president's party (2,612); (iii) three-candidate races with respect to the president's coalition (12,245); and (iv) three-candidate races with respect to the president's party (6,248).²³

Focusing on the RD samples of two-candidate and three-candidate races, we can preliminarily check whether significant differences exist between municipalities with aligned versus unaligned mayors. According to the descriptive statistics reported in Table 1 and Table 2, municipalities aligned with the president's coalition (or the president's party) receive larger per-capita transfers when municipal elections are approaching (i.e., in the last two years of the term), whereas no significant difference emerges with respect to the first two-year transfers. The reelection probability of aligned mayors is also higher. Instead, the census characteristics show that no evidence exists of "selection on observables" in our samples; that is, municipalities that are politically aligned with the president do not differ from the others in terms of development indicators. This finding is not particularly relevant for our identification strategy, which accommodates for selection on both observables and unobservables, but represents additional information on Brazilian politics.

EMPIRICAL RESULTS

Effect of Political Alignment on Federal Transfers

In this section, we present results on the impact of political alignment on federal transfers both in all elections and in razor-close races. As a benchmark, Table 3 shows OLS and difference-in-differences (DD) estimates. Instead, Table 4 shows the main results with different RD estimators. For the reasons previously discussed, we look at two outcomes: In the first two columns of both tables, the dependent variable represents the transfer amounts during the last two years of the mayoral term

²¹ Aggregate data over our sample period show a high volatility of the total federal budget allocated to infrastructure transfers, as the average value is 16.64 million *reais*, with a standard deviation of 9.52; the average value during the years of municipal elections is 29.22. This opportunistic cycle is consistent with the findings by Sakurai and Menezes-Filho (2008, 2011). Moreover, the high volatility reinforces the assumption that the share of the federal budget allocated to these transfers is not fixed and the president has large discretion in adjusting its size year by year (see the discussion on SUTVA in footnote 7).

²² Nevertheless, for the sake of comparison, we also implemented our RD strategy in this larger sample(s) and found similar results to those presented below (available upon request).

 $^{^{23}}$ To evaluate what we lose in terms of external validity with the RD sample selection, the Online Appendix Table A2 (Table A3) compares two-candidate (three-candidate) races with the other elections. The following 2000 census characteristics (i.e., the covariates W_i) are considered: population size; per-capita income; the over-20 literacy rate; the rate of urban population; the fraction of houses with access to water, sewer, or electricity; the presence of a local radio station; and geographical location. Looking at the president's coalition, municipalities with two-candidate races are not as different from the rest, although they appear to be slightly smaller and less likely to have a local radio station. Municipalities with three-candidate races, despite their higher frequency, tend to be more diversified from the rest. Looking at the president's party—not surprisingly given the lower sample size—differences are also stark.

TABLE 1. Descriptive Statistics, Aligned versus Unaligned Municipalities in Two-candidate Races

	President's Coalition			President's Party		
	Aligned	Unaligned	p Value	Aligned	Unaligned	p Value
First Two-year Transfers	19.102	20.140	0.500	17.195	22.159	0.095
Last Two-year Transfers	20.871	16.146	0.000	22.709	19.133	0.050
Reelection Rate	0.393	0.303	0.000	0.470	0.334	0.000
Population	11,676	12,305	0.119	11,768	11,662	0.860
Per-capita Income	152.139	154.878	0.251	156.865	162.293	0.099
Urban	0.530	0.535	0.460	0.562	0.552	0.237
Water	0.548	0.559	0.080	0.573	0.572	0.877
Sewer	0.198	0.184	0.061	0.267	0.222	0.000
Electricity	0.872	0.867	0.236	0.882	0.880	0.800
Literacy Rate	0.550	0.553	0.431	0.563	0.568	0.310
Radio	0.136	0.145	0.369	0.121	0.152	0.021
North	0.048	0.054	0.291	0.065	0.054	0.248
Northeast	0.322	0.320	0.895	0.206	0.250	0.008
Center	0.070	0.069	0.875	0.068	0.072	0.752
South	0.284	0.301	0.148	0.193	0.276	0.000
Southeast	0.276	0.255	0.074	0.468	0.348	0.000
Obs.	2,711	3,012		1,214	1,398	

Notes: Two-candidate races only. Aligned municipalities are those where the winner is affiliated with the president's coalition or party. Unaligned municipalities are those where the winner is not affiliated with the president's coalition or party. All columns except those with p value report the average values in the respective subsamples; p value refers to the statistical significance of the difference between means. First two-year transfers (last two-year transfers) are the average infrastructure transfers from the federal government to municipalities in the first (last) two years of the mayoral term (per-capita real values in 2000 Brazilian reais for both variables). Reelection rate captures whether the incumbent mayor is reelected or not. Population is the number of resident inhabitants in 2000. Per-capita income refers to monthly income in 2000 and is measured in Brazilian reais. The following variables refer to the 2000 census and are expressed in percentage terms: urban population is the fraction of people living in urban areas; water access; sewer, and electricity, literacy rate is the fraction of people above 20 who are literate; are the fraction of houses with access to water supply, sewer, and electricity, radio captures whether there is at least one local radio station in the municipality. North, northeast, center, south, and southeast are macroregions.

(when the next municipal election is approaching); in the last two columns, the dependent variable represents the transfer amounts during the first two years of the term (when the next federal election is approaching). For both variables, we have two separate columns because we measure political alignment that refers to both the president's coalition and the party: In the first case, the control group includes parties from the opposition coalition; in the second case, the control group includes all parties but the president's party. To ease comparisons, we implement OLS and DD in both the sample of all municipal elections and our RD samples of two-candidate and three-candidate races.

According to the cross-sectional and panel evidence reported in Table 3, politically aligned municipalities receive more infrastructure transfers during the last two years of the term, whereas estimates on the transfers received during the first two years are never statistically significant. The results in the all sample and in two-candidate (or three-candidate) races are similar to each other, which reaffirms the external validity of the RD sample restriction. For all municipalities (panel A), with respect to the average level, transfers increase by 18.4% or 24.1% when the mayor belongs to the

coalition or party of the president, respectively. In two-candidate (panel B) and three-candidate races (panel C), the OLS estimates, respectively, point to a 27.3% or 20.5% effect of coalition alignment, and to a 24.9% or 35.8% effect of party alignment. The size of the DD estimates is in the same ballpark, with just one exception, but the DD estimates tend to be slightly larger than OLS. Although the discrepancy might arise from downward bias in the OLS coefficients, the DD results might suffer from (time-varying) omitted bias.

Table 4 reports the main RD results. We implement four specifications: spline polynomial approximation with full bandwidth as in Equation (8); local linear regression with optimal bandwidth as in Equation (9); and two OLS estimations as in Equation (5) but in close intervals around the zero threshold, [-10; +10] and [-5; +5], which test for the difference in means in close elections defined by a margin of victory lower than 10% and 5% in absolute value, respectively.

In the two-candidate sample (panel A), according to the baseline estimation with spline polynomial, being affiliated with the coalition of the president increases per-capita infrastructure transfers by approximately

TABLE 2.	Descriptive Statistics, Aligned versus Unaligned Municipalities
in Three-ca	andidate Races

	President's Coalition			President's Party		
	Aligned	Unaligned	p Value	Aligned	Unaligned	p Value
First Two-year Transfers	17.780	17.639	0.922	15.888	16.521	0.668
Last Two-year Transfers	17.172	14.463	0.001	20.218	14.376	0.000
Reelection Rate	0.373	0.310	0.000	0.460	0.336	0.000
Population	16,992	17,189	0.621	16,876	18,763	0.004
Per-capita Income	162.229	163.616	0.408	166.801	175.380	0.001
Urban	0.577	0.575	0.582	0.597	0.592	0.515
Water	0.583	0.579	0.327	0.602	0.594	0.224
Sewer	0.235	0.214	0.000	0.286	0.247	0.000
Electricity	0.878	0.879	0.818	0.885	0.885	0.963
Literacy Rate	0.559	0.560	0.567	0.571	0.577	0.041
Radio	0.205	0.202	0.721	0.182	0.239	0.000
North	0.059	0.055	0.393	0.073	0.060	0.058
Northeast	0.301	0.312	0.169	0.199	0.257	0.000
Center	0.076	0.072	0.449	0.076	0.069	0.307
South	0.244	0.281	0.000	0.181	0.278	0.000
Southeast	0.321	0.280	0.000	0.471	0.335	0.000
Obs.	5,560	6,685		1,943	4,305	

Notes: Three-candidate races only. Aligned municipalities are those where the winner is affiliated with the president's coalition or party. Unaligned municipalities are those where the winner is not affiliated with the president's coalition or party. All columns except those with p value report the average values in the respective subsamples; p value refers to the statistical significance of the difference between means. First two-year transfers (last two-year transfers) are the average infrastructure transfers from the federal government to municipalities in the first (last) two years of the mayoral term (per-capita real values in 2000 Brazilian reais for both variables). Reelection rate captures whether the incumbent mayor is reelected or not. Population is the number of resident inhabitants in 2000. Per-capita income refers to monthly income in 2000 and is measured in Brazilian reais. The following variables refer to the 2000 census and are expressed in percentage terms: urban population is the fraction of people living in urban areas; water access; sewer, and electricity; literacy rate is the fraction of people above 20 who are literate; are the fraction of houses with access to water supply, sewer, and electricity, respectively; radio captures whether there is at least one local radio station in the municipality. North, northeast, center, south, and southeast are macroregions.

36.9%.²⁴ Instead, the effect of being affiliated with the president's party is not statistically significant. In the three-candidate sample (panel B), being affiliated with the president's coalition increases transfers by approximately 26.3%. The effect of being affiliated with the president's party amounts to 34.3%, although significant only at the 10% level. Based on local linear regression, being affiliated with the president's coalition entails an increase in per-capita infrastructure transfers by 40.7% (two-candidate) or by 32.9% (three-candidate).²⁵ The estimates on the president's party are

On the whole, the RD results on the president's coalition are a direct confirmation of Proposition 1 in our model. The fact that the results on the president's party are less robust could receive a twofold explanation: From a political point of view, the president might be forced to please political allies even more than his or her own party to keep the government coalition united; from a statistical point of view, as the point estimates on the president's party are fairly similar to those on the president's coalition, the lower significance might be a problem of accuracy induced by the smaller sample size. ²⁶

receive a twofold explanation: On one hand, the RD setup controls for unobservables to remove omitted bias; on the other hand, the RD effect is identified for close electoral races only, where the impact of political alignment might be greater because of tactical motivations, as predicted by our model.

never statistically significant. The OLS specifications in close intervals confirm these results in terms of both size and statistical significance.

²⁴ We implement the spline polynomial approximation with a thirdorder polynomial; however, the results are robust to the use of a second-order or fourth-order polynomial (available upon request).

second-order or fourth-order polynomial (available upon request). 25 Some back-of the-envelope calculations may help provide an idea of what is at stake with the previously noted effects in terms of the provision of public goods. Looking at the coefficient for coalition alignment in two-candidate races (6.789 *reais* at 2000 prices) and taking into account that the average population size in this sample is about 12,000 inhabitants, the effect of political alignment amounts to about 81,469 *reais* (= 12,000 \times 6.789). Such an amount represents the cost of 1.5 km of pavement roads or 71 more houses with access to electricity (that is, approximately 2% more houses in a representative municipality). Furthermore, note that the size of the effect of political alignment in the RD estimations is somehow larger than the effect in the OLS or DD estimations reported in Table 3. This finding could

²⁶ To disentangle between these two interpretations, we reran the estimation for the president's coalition dummy in a random sample that was equal in size to the (smaller) sample available for the president's party dummy; that is, we redrew such a random sample 1,000 times and then took the average estimate of these simulations

TABLE 3. The Impact of Political Alignment on Federal Transfers, OLS and DD Estimates

	Last Two-year Transfers		First Two-year Transfers	
	President's Coalition	President's Party	President's Coalition	President's Party
		Panel A:	All Races	
OLS	3.070****	4.181****	1.205	1.205
	(0.815)	(1.317)	(1.756)	(1.361)
DD	4.197***	4.197***	-0.119	-0.086
	(1.086)	(1.742)	(1.998)	(3.222)
Obs.	22,287	22,287	22,178 [°]	22,178 [°]
		Panel B: Two-c	andidate Races	
OLS	5.027***	5.169**	-0.902	-3.611
	(1.530)	(2.443)	(2.092)	(3.815)
DD	7.353***	15.602***	-5.228	-1.482
	(2.339)	(4.071)	(4.174)	(8.081)
Obs.	5,723	2,612	5,606	2,506
		Panel C: Three-	candidate Races	
OLS	3.214***	5.799***	1.763	0.716
	(1.108)	(1.498)	(1.943)	(1.664)
ממ	3.850***	6.245***	-2.013	-1.738
	(0.967)	(1.752)	(2.590)	(2.919)
Obs.	12,245	6,248	12,032	6,061

Notes: Dependent variables: last two-year transfers, i.e., the average infrastructure transfers from the federal government to municipalities in the last two years of the mayoral term; first two-year transfers, i.e., the average infrastructure transfers from the federal government to municipalities in the first two years of the mayoral term (per-capita real values in 2000 Brazilian reais). Two-candidate (three-candidate) races are those where only two (three) candidates run for mayor and one of them is affiliated with the president's coalition or party. Estimation methods: OLS and DD (i.e., difference-in-differences) specifications as in Equations (5) and (6), respectively. Robust standard errors clustered at the municipality level are in parentheses. Significance at the 10% level is represented by *, at the 5% level by **, and at the 1% level by ***.

Table 4 also confirms that no effect exists of political alignment on the infrastructure transfers received in the first two years of the municipal term. Consistent with the aggregate evidence discussed in the section devoted to the data description, no evidence exists of opportunistic transfers in proximity to federal elections. This result also reinforces the notion that mayors can claim the lion's share of the political credit from larger transfers (i.e., that the parameter θ in our model is greater than zero) because tactical redistribution takes place only in proximity to the elections for mayor and not to the elections for the Brazilian president.²⁷

for the coalition dummy. Point estimates for the coalition dummy in these smaller samples are almost identical to our baseline results, but lose statistical significance (available upon request). Therefore this simulation exercise supports the view that the lower significance of the president's party dummy may simply depend on accuracy issues attributable to the smaller sample size.

²⁷ We also performed additional checks using a variable equal to 1 if the municipality receives some positive amount of transfers, and 0 otherwise. The RD results with this dummy as an outcome show that political alignment with the president increases the probability of receiving more transfers for infrastructures in close races (irre-

Figure 3 shows the estimated spline polynomial in MVP_{it} to highlight not only the jump in transfers at $MVP_{it} = 0$ but also the shape of the relationship between transfers and political competition for aligned municipalities (on the right of zero) and unaligned municipalities (on the left of zero). With respect to the president's coalition, Figure 3 clearly shows that the ATE at zero is driven by a sizable cut in transfers to unaligned municipalities close to zero. In other words, the central government penalizes municipalities ruled by mayors of the opposition coalition, especially if they won by a narrow margin, thereby tying the hands of its (political) enemies for the next election. This evidence on the left of zero is consistent with Proposition 2 in our model.

However, the evidence on the right of zero shows no increase in transfers to aligned municipalities that won by a narrow margin. In contrast, some evidence

spective of the amount received), but our effect is not driven by this phenomenon because the estimated ATE also remains positive and statistically significant on the subset of municipalities that receives nonzero transfer amounts (available upon request).

TABLE 4.	The Impact of Political Alignment on Federal Transfers,
RD Estima	ites

		vo-year sfers		vo-year sfers				
	President's Coalition	President's Party	President's Coalition	President's Party				
		Panel A: Two-candidate Races						
Spline Polynomial	6.789**	7.694	-1.756	-0.739				
	(3.095)	(5.314)	(4.442)	(6.883)				
Obs.	`5,723́	`2,612	5,606	2,506 [′]				
Local Linear Regression	7.477**	6.155	-2.609	6.048				
3	(3.150)	(5.221)	(4.220)	(6.302)				
Optimal <i>h</i>	` 25 ´	` 11 ′	` 25 <i>´</i>	`11 ´				
Obs.	4,430	1,188	4,329	1,133				
OLS Interval $[-10; +10]$	7.453***	4.901*	-1.198	-4.690				
	(2.265)	(2.802)	(3.617)	(8.051)				
Obs.	` 2,436	`1,109́	4,067 [′]	Ì,056 ´				
OLS Interval $[-5; +5]$	4.527**	4.174	1.348	1.178				
• , •	(2.043)	(3.670)	(1.813)	(2.940)				
Obs.	`1,288́	` 571 ´	2,176	`543 <i>´</i>				
		Panel B: Three-	candidate Races					
Spline Polynomial	4.134**	5.550*	-2.403	-1.700				
	(2.085)	(3.225)	(2.723)	(4.540)				
Obs.	12,245	6,248	12,032	6,061				
Local Linear Regression	5.170***	4.453	-1.645	0.876				
	(1.991)	(3.519)	(2.725)	(3.634)				
Optimal <i>h</i>	22	11	22	11				
Obs.	7,248	1,948	7,120	1,878				
OLS Interval $[-10; +10]$	4.461***	4.548**	-1.539	-1.822				
_	(1.603)	(1.903)	(2.215)	(4.812)				
Obs.	4,144	1,829	4,067	1,763				
OLS Interval $[-5; +5]$	2.918**	3.295	-1.149	0.179				
	(1.480)	(2.495)	(1.603)	(1.966)				
Obs.	2,227	941	2,176	910				

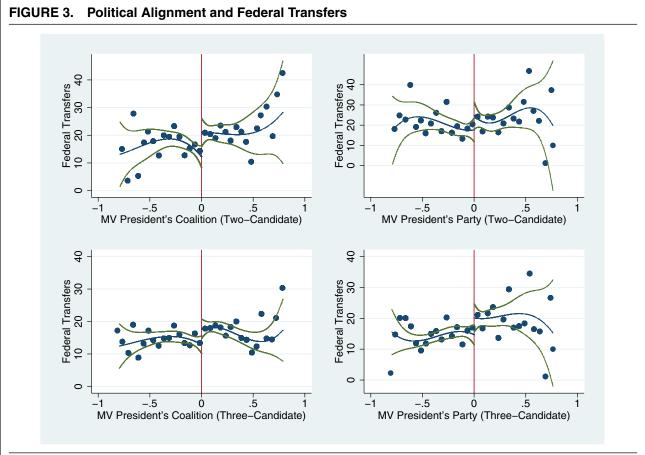
Notes: Dependent variables: last two-year transfers, i.e., the average infrastructure transfers from the federal government to municipalities in the last two years of the mayoral term; first two-year transfers, i.e., the average infrastructure transfers from the federal government to municipalities in the first two years of the mayoral term (per-capita real values in 2000 Brazilian reais). Two-candidate (three-candidate) races are those where only two (three) candidates run for mayor and one of them is affiliated with the president's coalition or party. Estimation methods: RD specifications with third-order spline polynomial approximation as in Equation (8); local linear regression with optimal bandwidth as in Equation (9); OLS in restricted intervals around the threshold of zero margin of victory, i.e., [-10; +10] and [-5; +5] as specified. Robust standard errors clustered at the municipality level are in parentheses. Significance at the 10% level is represented by *, at the 5% level by **, and at the 1% level by ***.

exists that shows that the federal government gives more money to its strongholds (where MVP_{it} is large), although we do not know whether the endogenous characteristics of these municipalities or political motivations (as predicted by Cox and McCubbins 1986) drive this phenomenon. Moreover, one possible explanation for the asymmetry in the findings might be incumbency advantage, which is not incorporated in our model. In fact, a slight incumbency advantage might make close losses on the left of zero an even more important target for the president (the "tying hands" effect), and might make close victories on the right of zero less of a target (because the aligned

candidate could count on some incumbency advantage at the party level in the next election).

Politics of Opportunistic Transfers

Our model assumes that federal transfers improve the reelection prospects of the incumbent. Others have estimated the effect of transfers on electoral outcomes using Brazilian data (e.g., Brollo et al. 2010, Litschig and Morrison 2010) and our RD design does not allow us to credibly identify such an effect. Yet, identifying the effect of political alignment per se on the reelection



Notes: The central line is a spline third-order polynomial in the margin of victory of the president's coalition or the president's party, fitted over the interval [-0.80, +0.80]; the lateral lines represent the 95% confidence interval. Scatter points are averaged over five-unit intervals. *Two-candidate* (*three-candidate*) races are those where only two (three) candidates run for mayor and one of them is affiliated with the president's coalition or party.

of the incumbent political party is interesting, keeping in mind that many factors besides politically motivated transfers may drive this differential incumbency advantage (if any). For instance, a positive impact of political alignment on reelection might capture a "bandwagon" effect on the side of voters and interest groups prone to support politicians connected with the national leader who won the last presidential election. In the first two columns of Table 5, we repeat our RD specifications with the incumbent party's reelection as a dependent variable.

Being aligned with the president increases the chances for reelection, although point estimates are precisely estimated only in the (larger) three-candidate sample or with OLS in close intervals. Under the additional hypothesis that the reelection effect of transfers is first order with respect to other motivations and given that, on average, political alignment increases transfers by approximately one-third and reelection by approximately 25%, the elasticity of reelection with respect to transfers should be slightly less than 1.

Our model also assumes that aligned mayors are valuable assets for the president. This assumption may be related to electoral advantages (if mayors seek votes for their preferred presidential candidate), rent seeking (such as collecting funds on behalf of the party), or mere policy congruence. To assess the plausibility of the first channel, we repeat our RD estimations with the municipal vote share of the president (or the candidate of the same party) in the future presidential election as a dependent variable in the last two columns of Table 5. The baseline estimates with spline polynomial approximation point to a gain of about 2 (coalition) or 3 (party) percentage points for presidential candidates who can count on aligned mayors. Yet, the results are not robust for three-candidate races or for the use of alternative estimators. However, some evidence exists that at least part of the political capital associated with aligned mayors might arise from electoral advantages.

The results presented above disclose a strong effect of political alignment on federal transfers in razor-close elections, which our model identifies as an upper bound of tactical redistribution. To shed more light on the politics of opportunistic transfers and to assess the comparative statics predictions of our model, we now evaluate the heterogeneity of this treatment effect. In other words, we interact our baseline RD spline polynomial specification with different (binary) heterogeneity dimensions to assess whether the estimated ATE is statistically different in some respects. In

TABLE 5.	The Impact of Political Alignment on Electoral Outcomes,
RD Estima	tes

	Incumbent Party's Reelection President's President's Coalition Party		Presid Vote S	
			President's Coalition	President's Party
		Panel A: Two-ca	andidate Races	
Spline Polynomial	0.042	0.082	0.019*	0.030*
	(0.033)	(0.050)	(0.011)	(0.016)
Obs.	3,092	1,406	3,092	1,406
Local Linear Regression	-0.094	0.012	0.029	-0.038
	(0.076)	(0.128)	(0.026)	(0.037)
Optimal h	09	11	12	13
Obs.	1,191	556	1,542	716
OLS Interval $[-10; +10]$	0.074***	0.068*	-0.003	-0.007
Obs.	(0.026)	(0.040)	(0.010)	(0.014)
	1,317 0.033	595 0.043	1,317 -0.008	595
OLS Interval $[-5; +5]$	(0.034)		-0.008 (0.014)	-0.006 (0.030)
Obs.	(0.034) 697	(0.054) 310	(0.014) 697	(0.020) 310
Obs.				
		Panel B: Three-o		
Spline Polynomial	0.061**	0.075**	0.003	0.015
	(0.024)	(0.037)	(0.008)	(0.013)
Obs.	6,655	3,369	6,655	3,369
Local Linear Regression	0.008	0.050	0.000	-0.014
Outine al h	(0.061)	(0.084)	(0.016)	(0.024)
Optimal <i>h</i> Obs.	08	11	20	16
	3,228 0.070***	1,530 0.096***	3,776 -0.005	1,421 0.001
OLS Interval $[-10; +10]$	(0.043)			
Obs.	2.259	(0.065) 993	(0.015) 2.259	(0.026) 993
OLS Interval [-5; +5]	0.049*	0.075*	-0.007	-0.003
	(0.026)	(0.041)	(0.011)	(0.015)
Obs.	1,210	516	1,210	516

Notes: Dependent variables: incumbent party's reelection, i.e., the probability that the mayor's political party wins the next election; president's vote share, i.e., the incumbent president's vote share in a given municipality at the next presidential election. Two-candidate (three-candidate) races are those where only two (three) candidates run for mayor and one of them is affiliated with the president's coalition or party. Estimation methods: RD specifications with third-order spline polynomial approximation as in Equation (8); local linear regression with optimal bandwidth as in Equation (9); OLS in restricted intervals around the threshold of zero margin of victory, i.e., [-10;+10] and [-5;+5] as specified. Robust standard errors clustered at the municipality level are in parentheses. Significance at the 10% level is represented by *, at the 5% level by **, and at the 1% level by ***.

particular, we focus on two dimensions: (i) whether or not the value of political capital for the central government is high (see Table 6); and (ii) whether or not transfers are expected to have a strong impact on the electoral outcome (see Table 7).

As empirical proxies for the first dimension, we use two measures: (i) the population size of the municipality; and (ii) whether or not there is a local radio station. The intuition behind these measures is that, in small municipalities or municipalities without radio stations, local politicians play a strong role in influencing the public opinion; therefore they are valuable allies for the president. Table 6 shows that the effect of political alignment on federal transfers is significantly greater in places without a radio station and in small

municipalities (i.e., with a population size below the median).

However, we are aware that the previous findings should be interpreted with caution because other unobservable characteristics at the city level might interact with population size. Therefore we look at political factors as additional heterogeneity dimensions. We use three measures as empirical proxies for the political effectiveness of transfers: (i) whether the incumbent mayor is allowed to run for reelection or faces a binding term limit; (ii) whether or not the incumbent mayor is aligned with the state governor; and (iii) whether the turnout in municipal elections is high or low (based on the median turnout of the last municipal election). The intuition is that mayors who run for reelection

TABLE 6. Last Two-year Transfers and Political Capital, RD Heterogeneity

	Two-candi	Two-candidate Races		ndidate Races	
	President's Coalition	President's Party	President's Coalition	President's Party	
	Panel	A: Municipalities	Without vs With	Radio	
Without Radio	9.027**	8.096	5.378**	5.530	
	(3.606)	(6.082)	(2.561)	(3.938)	
With Radio	-5.318	2.224	-0.089	3.090	
	(3.929)	(5.041)	(2.248)	(3.330)	
Difference	-14.345***	-5.872	-5.467	-2.440	
	5.536)	(7.843)	(3.480)	(5.110)	
Obs.	5,723	`2,612 [´]	ì2,245	6,248	
	Pa	nel B: Small vs I	Large Municipalit	ties	
Small	11.337***	6.897	8.199**	8.965*	
	(4.632)	(6.854)	(3.519)	(5.032)	
Large	_1.136 [°]	`8.919 [′]	0.246	2.103 [°]	
Ü	(3.411)	(7.206)	(1.890)	(2.878)	
Difference	-12.473 ^{**}	2.022	_7.953 ^{**}	_`6.862 [´]	
	(5.925)	(9.654)	(4.011)	(5.613)	
Obs.	5,723	2,612	12,245	6,248	

Notes: Dependent variable: last two-year transfers, i.e., the average infrastructure transfers from the federal government to municipalities in the last two years of the mayoral term (per-capita real values in 2000 Brazilian reais). Panel A compares municipalities without and with a radio station. Panel B compares municipalities below and above the median population. Panel C compares municipalities where the president obtained more than the median vote share in the past presidential election (president's strongholds) versus the others (opposition strongholds). Estimation methods: RD specifications with third-order spline polynomial in different subsamples as in Equation (8). Robust standard errors clustered at the municipality level are in parentheses. Significance at the 10% level is represented by *, at the 5% level by **, and at the 1% level by ***.

or who may have difficulty obtaining resources from other sources will put more effort into using transfers for political purposes. Moreover, irrespective of the mayor's effort, increased municipal revenues are expected to be more effective in terms of electoral outcomes when turnout is high. Heresults in Table 7 show that the effect of political alignment on transfers is significantly greater for first-term mayors, for mayors unaligned with the state governor, and in municipalities with high turnout. These results support the notion that transfers are diverted exactly to where they are more politically effective.

Finally, Table 8 provides additional heterogeneity results based on the nature and structure of political parties in Brazil. We estimate our baseline RD specifications using a spline polynomial approximation and a local linear regression; however, we leave in the treatment group only specific subsets of parties, namely,

the president's party (i.e., PSDB under Cardoso and PT under Lula); the pivotal party PMDB; medium-size parties; and small parties. The control group only includes parties in the opposition coalition at the federal level. Note that this estimation with the president's party in the treatment group is different from the estimations presented in Table 4 because, for Table 4, the control group includes all remaining parties (both in the government and in the opposition coalition).

The estimates in Table 8 show that the effect of being aligned with the president's coalition is primarily driven by the president's party. This result should also be interpreted based on the nature of Cardoso's and Lula's parties. Indeed, PSDB and PT are established parties under the spotlight at all levels of electoral competition, and for them partisan affiliation is fairly stable (as discussed in the section devoted to Brazilian institutions). Therefore the effect of political alignment on opportunistic transfers is more relevant for structured parties, and our findings are more likely to generalize to political environments with strong party structures. Instead, no evidence exists that medium-size and small parties, which in turn are also less structured and prone to party switching by local politicians, drive our results. Furthermore, we find that strategic considerations such as the incentive to woo coalition switching and pivotal parties are second order, as we find no effect for PMDB.

²⁸ Consistent with this conjecture, De Janvry, Finan, and Sadoulet (n.d.) find that the performance of a Brazilian cash transfer program intended to reduce school dropout is improved in municipalities in which mayors can be re-elected. Mayors with good program performance are more likely to be re-elected.

²⁹ Consistent with this conjecture, Martin (2003) finds that U.S. congressmen strategically allocate direct resources to areas that provide the best returns in terms of votes (i.e., areas with congressional districts characterized by high turnout rates).

TABLE 7. Last Two-year Transfers and Effectiveness, RD Heterogeneity

	Two-candid	date Races	Three-cand	idate Races		
	President's	President's	President's	President's		
	Coalition	Party	Coalition	Party		
	Panel A: First vs Second Term					
First Term	9.460***	10.901*	5.247**	7.786**		
	(3.653)	(6.217)	(2.555)	(3.925)		
Second Term	0.688	1.415	1.312	0.081		
	(5.886)	(9.163)	(12.765)	(5.488)		
Difference	-8.772	-9.486	-3.935	-7.705		
	(6.946)	(10.707)	(4.369)	(6.580)		
Obs.	5,723	`2,612 ´	12,245	6,248		
Unaligned Governor	6.950** (3.412)	el B: Unaligned 12.929* (7.041)		9.627** (4.307)		
Aligned Governor	5.818 (7.999)	-0.447 (1.879)	_0.892 [′]	-3.967 (3.181)		
Difference	-1.132	-13.376*	-5.743	-13.594**		
	(8.678)	(8.039)	(6.050)	(5.290)		
Obs.	5,723 Pan	2,612 iel C: Low vs Hig	12,245 th Municipal Turi	6,248		
Low Turnout	-0.103	5.062	0.825	-0.157		
	(3.230)	(6.652)	(2.136)	(4.186)		
High Turnout	9.037**	7.925	5.445	7.147*		
	(4.131)	(6.330)	(3.497)	(4.113)		
Difference	9.140*	2.862	6.386	7.304		
	(5.173)	(8.920)	(4.176)	(5.743)		
Obs.	5,723	2,612	12,245	6,248		

Notes: Dependent variable: last two-year transfers, i.e., the average infrastructure transfers from the federal government to municipalities in the last two years of the mayoral term (per-capita real values in 2000 Brazilian reais). Panel A compares first-term and second-term mayors, where the latter face a binding term limit. Panel B compares states where the governor is unaligned and aligned with the president. Panel C compares municipalities with turnout below and above the median level at municipal elections. Estimation methods: RD specifications with third-order spline polynomial in different subsamples as in Equation (8). Robust standard errors clustered at the municipality level are in parentheses. Significance at the 10% level is represented by *, at the 5% level by **, and at the 1% level by ***.

Validity Tests

For our RD strategy to be internally valid, political parties must not be able to sort above the threshold of zero margin of victory. In other words, neither aligned nor unaligned candidates should be able to systematically win close races. To check for the absence of manipulative sorting, Online Appendix Table A4 shows estimates of discontinuities in the lagged margin of victory of the aligned candidate, in the geographic location of the municipality, and in the 2000 census variables at 0. In particular, we run tests of the difference in means between aligned versus unaligned municipalities in close intervals near zero, namely [-10; +10] and [-5; +5]. Because most of these variables are predetermined with respect to the treatment (political alignment), we should observe no discontinuity as long as no manipulative sorting occurs around zero.³⁰ This is indeed the case, as all of the variables are balanced around the threshold, excluding a few exceptions for geographical location in three-candidate races with respect to the president's party.³¹

The result from balancing the lagged margin of victory is particularly reassuring regarding the validity of the RD setup, as it implies that predetermined electoral outcomes are not deciding close races between

explains these development indicators in the very few years and observations before 2000. However, in Online Appendix Table A5, we use alternative indicators from the 1980 census. These variables are also balanced around the threshold of zero margin of victory, although they are only available for the smaller subsample of municipalities that already existed in 1980.

³⁰ We acknowledge that covariates from the 2000 census might be partly endogenous, although it is unlikely that partisan alignment

 $^{^{31}}$ In the last row of both Online Appendix Table A4 for the baseline covariates and Online Appendix Table A5 for the 1980 census characteristics, we report the p value of the F test of joint significance in close-interval OLS estimations for which political alignment is regressed on all observable characteristics. The fact that the F test is never statistically significant reinforces the validity of our identifying strategy.

TABLE 8. Last Two-year Transfers and the Role of Political Parties, RD Estimates

	Two-candi	date Races	Three-cand	Three-candidate Races		
	Spline Polynomial	Local Linear Regression	Spline Polynomial	Local Linear Regression		
President's Party	17.360**	8.671	13.836**	5.916		
	(8.468)	(23.385)	(5.627)	(8.866)		
Obs.	1,339	252	3,128	548		
Optimal <i>h</i>		4		6		
PMDB	5.529	-10.235	5.529	5.928		
	(13.676)	(14.151)	(13.676)	(11.473)		
Obs.	` 584 [′]	204	584	608		
Optimal <i>h</i>		8		18		
Medium-sized Parties	2.790	1.185	1.546	3.889		
	(3.186)	(3.456)	(2.412)	(2.868)		
Obs.	3,285	1,332	5,786	2,197		
Optimal <i>h</i>	-,	9	-,	9		
Small Parties	11.615 (10.600)	-16.528 (17.492)	5.255 (6.907)	8.328 (7.660)		
Obs. Optimal <i>h</i>	517	199	1,183	710 26		

Notes: Dependent variable: last two-year transfers, i.e., the average infrastructure transfers from the federal government to municipalities in the last two years of the mayoral term (per-capita real values in 2000 Brazilian reais). Two-candidate (three-candidate) races are those where only two (three) candidates run for mayor and one of them is affiliated with some of the parties of the president's coalition: the president's party, PMDB, medium-sized parties, or small parties, as specified. Estimation methods: RD specifications with third-order spline polynomial approximation as in Equation (8); local linear regression with optimal bandwidth as in Equation (9). Robust standard errors clustered at the municipality level are in parentheses. Significance at the 10% level is represented by *, at the 5% level by **, and at the 1% level by ***.

aligned and unaligned candidates. This result is also consistent with the descriptive evidence that incumbents (shown to be over-represented in close victories in the U.S.) belonging to the government coalition are not more likely to run for reelection than incumbents belonging to the opposition coalition. In fact, the probability that aligned versus unaligned incumbents run for reelection is 23.3% versus 23.5% (two-candidate with coalition dummy); 21.8% versus 22.0% (two-candidate with party dummy); 23.5% versus 24.8% (three-candidate with coalition dummy); and 21.8% versus 22.5% (three-candidate with party dummy). In addition, these differences are never statistically significant.

To further check for the absence of manipulative sorting, in the Online Appendix we show the results of (i) visual inspection of the histograms of MVP_{it} in Figure A1; and (ii) formal tests of the continuity of the density at $MVP_{it} = 0$, in the spirit of McCrary (2008), in Figure A2. The latter procedure tests the null hypothesis of continuity of the density of the margin of victory at zero and is implemented by running separately kernel local linear regressions of the log of the density on both sides of zero. These procedures do not show any evidence of manipulative sorting around zero. Municipalities in which the aligned candidate barely won are not over- or under-represented with respect to mu-

nicipalities in which the aligned candidate barely lost. Therefore random shocks rather than choice variables such as federal transfers or campaigning effort and ability decide (ex post) close races between aligned and unaligned politicians.³²

CONCLUSION

In this article, we document the existence of (sizable) tactical motivations in the allocation of federal transfers by the central government in a federal state, aimed at penalizing unaligned municipalities in which mayors belonging to the opposition coalition won by a narrow margin. Our RD estimates, which accommodate for the presence of both time-invariant and timevarying confounding factors, show that mayors politically aligned with the Brazilian president receive larger federal transfers in razor-close races by an amount that varies from 26% to 41%, according to the estimation method or the measure of political alignment.

³² As a final robustness check, following Imbens and Lemieux (2008), in the Online Appendix Table A6 we implement placebo tests by estimating the treatment effect at false thresholds at which no effect should exist. In particular, we look at the median on the left and on the right of the zero threshold. With only one exception, the effects at the false thresholds are never statistically different from zero.

The results are statistically significant only for federal transfers received in the last two years of the mayoral term (indicating the existence of a relevant budget cycle in politically motivated revenues) and for federal transfers for infrastructure (which are largely discretionary and linked to projects that are highly visible to voters).

We also detect some effect of political alignment—and therefore transfers—on the future electoral outcome at the municipality level, although these results are less robust and more volatile. However, under the additional hypothesis that the reelection effect of transfers is first order with respect to the reelection effect of political alignment per se, we find that the elasticity of the incumbent party's reelection with respect to federal transfers is only slightly smaller than 1.

We believe that our results could extend to the politics of intergovernmental transfers in every federal system for which (i) the central government has some discretionary power in sharing central revenues among lower-level layers of government; (ii) political credit spillovers exist between central and local governments in claiming credit for the transfers; and (iii) political parties are not extremely weak and partisan affiliation shapes electoral competition at the local and national level. In particular, our heterogeneity results show that the effect of political alignment on transfers is larger when parties are more structured and partisanship is stronger.

Our RD evidence shows that discretionary transfers in a federal system, especially when political competition is tight, are allocated on political grounds more than for efficiency and equity reasons. Thus the normative implications of the empirical findings call for a financing system of infrastructure projects that should emphasize the fiscal responsibility of local governments rather than central transfers, as they appear to be strongly influenced by political considerations.

From a more general perspective, our study emphasizes that (i) many polities feature multiple levels of electoral competition layered on top of one another and (ii) whoever allocates benefits may care about electoral outcomes at all levels. This emphasis allows us to disclose a systematic intergovernmental pattern, namely, the punishment of local (political) enemies by reducing federal transfers. Hence our approach suggests that various "single-level" models, such as models of political business cycles or distributive politics, may benefit from taking a multilevel view.

REFERENCES

- Alston, L.J., and B. Mueller. 2006. "Pork for Policy: Executive and Legislative Exchange in Brazil." *Journal of Law Economics and Organization* 22: 87–114.
- Ames, B. 2001. The Deadlock of Democracy in Brazil. Ann Arbor: University of Michigan Press.
- Arulampalam, W., S. Dasgupta, A. Dhillon, and B. Dutta. 2009. "Electoral Goals and Center-state Transfers: A Theoretical Model and Empirical Evidence from India." *Journal of Development Eco*nomics 88: 103–19.
- Balla, S.J., E.D. Lawrence, F. Maltzman, and L. Sigelman. 2002. "Partisanship, Blame Avoidance, and the Distribution of Leg-

- islative Pork." American Journal of Political Science 46: 515-25
- Berry, C.R., B.C. Burden, and W.G. Howell. 2010. "The President and the Distribution of Federal Spending." *American Political Science Review* 104: 783–99.
- Brollo, F. 2008. "Who Is Punishing Corrupt Politicians: Voters or the Central Government? Evidence from the Brazilian Anticorruption Program." IGIER working paper no. 336.
- Brollo, F., T. Nannicini, R. Perotti, and G. Tabellini. 2010. "The Political Resource Curse." NBER working paper no. 15705.
- Brollo, F., and U. Troiano. 2012. "What Happens When a Woman Wins a Close Election? Evidence from Brazil." University of Alicante. Mimeo.
- Case, A. 2001. "Election Goals and Income Redistribution: Recent Evidence from Albania." *European Economic Review* 45: 405–23
- Caselli, F., and G. Michaels. N.d. "Do Oil Windfalls Improve Living Standards? Evidence from Brazil." American Economic Journal: Applied Economics. Forthcoming.
- Caughey, D.M., and J.S. Sekhon. 2011. "Elections and Regression-Discontinuity Design: Lessons from Close U.S. House Races." *Political Analysis* 19: 385–408.
- Cox, W.G. 2009. "Swing Voters, Core Voters, and Distributive Politics." In *Political Representation*, eds. I. Shapiro, S.C. Stokes, E.J Wood, and A.S. Kirshner. Cambridge: Cambridge University Press, 342–57.
- Cox, W.G., and M.D. McCubbins. 1986. "Electoral Politics as a Redistributive Game." *Journal of Politics* 48: 370–89.
- De Janvry, A., F. Finan, and E. Sadoulet. N.d. "Local Electoral Accountability and Decentralized Program Performance." *Review of Economics and Statistics*. Forthcoming.
- De Magalhães, L. 2012. "Incumbency Effects in Brazilian Mayoral Elections: A Regression Discontinuity Design." CMPO working paper no. 12/284.
- Dixit, A., and J. Londreagan. 1998. "Fiscal Federalism and Redistributive Politics." *Journal of Public Economics* 68: 153–80.
- Eggers, A., and J. Hainmueller. 2009. "MPs for Sale: Estimating Returns to Office in Post-war British Politics." *American Political Science Review* 103: 513–33.
- Ferreira, F., and J. Gyourko. 2009. "Do Political Parties Matter? Evidence from U.S. Cities." *Quarterly Journal of Economics* 124: 349–97.
- Figueiredo, A.C., and F. Limongi. 2000. "Presidential Power, Legislative Organization and Party Behavior in Brazil." Comparative Politics 32: 151–70.
- Gagliarducci, S., T. Nannicini, and P. Naticchioni. 2011. "Electoral Rules and Politicians' Behavior: A Micro Test." American Economic Journal: Economic Policy 3: 144–74.
- Galasso, V., and T. Nannicini. 2011. "Competing on Good Politicians." American Political Science Review 105: 79–99.
- Gordon, S. 2009. "Assessing Partisan Bias in Federal Public Corruption Prosecutions." American Political Science Review 103: 534–54
- Grimmer, J., E. Hersh, B. Feinstein, and D. Carpenter. 2011. "Are Close Elections Random?" Stanford University. Mimeo.
- Grossman, J.P. 1994. "A Political Theory of Intergovernmental Grants." *Public Choice* 69: 295–303.
- Hahn, J., P. Todd, and W. Van der Klaauw. 2001. "Identification and Estimation of Treatment Effects with Regression Discontinuity Design." *Econometrica* 69: 201–09.
- Hainmueller, J., and H.L. Kern. 2008. "Incumbency as a Source of Contamination in Mixed Electoral Systems." *Electoral Studies* 27: 213–27.
- Imbens, G., and T. Lemieux. 2008. "Regression Discontinuity Designs: A Guide to Practice." *Journal of Econometrics* 142: 615–35.
- Imbens, G., and K. Kalyanaraman. 2009. "Optimal Bandwidth Choice for the Regression Discontinuity Estimator." NBER working paper no. 14726.
- Johansson, E. 2003. "Intergovernmental Grants as a Tactical Instrument: Empirical Evidence from Swedish Municipalities." *Journal of Public Economics* 87: 883–915.
- Kriner, D.L., and A. Reeves. 2012. "The Influence of Federal Spending on Presidential Elections." American Political Science Review 106: 348–66.

- Larcinese, V., L. Rizzo, and C. Testa. 2006. "Allocating the U.S. Federal Budget to the States: The Impact of the President." *Journal of Politics* 68: 447–56.
- Lee, D.S. 2008. "Randomized Experiments from Non-random Selection in the U.S. House Elections." *Journal of Econometrics* 142: 675–97
- Lee, D.S., E. Moretti, and M.J. Butler. 2004. "Do Voters Affect or Elect Policies? Evidence from the U.S. House," *Quarterly Journal of Economics* 119: 807–59.
- Levitt, D.S., and J.M. Snyder. 1995. "Political Parties and the Distribution of Federal Outlays." American Journal of Political Science 39: 958–80.
- Lindbeck, A., and J.W. Weibull. 1987. "Balanced-budget Redistribution as the Outcome of Political Competition." *Public Choice* 52: 237–97
- Litschig, S., and K. Morrison. 2010. "Government Spending and Reelection." Universitat Pompeu Fabra. Mimeo.
- Manacorda, M., M. Edward, and A. Vigorito. 2011. "Government Transfers and Political Support." *American Economic Journal: Applied Economics* 3: 1–28.
- Martin, P.S. 2003. "Voting's Rewards: Voter Turnout, Attentive Publics, and Congressional Allocation of Federal Money." American Political Science Review 47: 110–27.
- Mattos, E., and V. Franca. 2011. "Public Employment and Income Redistribution: Causal Evidence from Brazilian Municipalities." *Public Choice* 146: 43–73.
- McCrary, J. 2008. "Manipulation of the Running Variable in the Regression Discontinuity Design: A Density Test." *Journal of Econometrics* 142: 698–714.
- Monteiro, J., and C. Ferraz. 2010. "Does Oil Make Leaders Unaccountable? Evidence from Brazil's Offshore Oil Boom." PUC-Rio. Mimeo.
- Myerson, R.B. 1993. "Incentives to Cultivate Favored Minorities under Alternative Electoral Systems." American Political Science Review 87: 856–69.
- Pereira, C., and B. Mueller. 2002. "Strategic Behavior in a Coalition-Based Presidential System: Executive-Legislative Relations in Budgetary Process in Brazil." Presented at the Annual Meeting of the American Political Science Association, Boston.

- Pettersson-Lidbom, P. 2008. "Do Parties Matter for Economic Outcomes? A Regression-Discontinuity Approach." *Journal of the European Economic Association* 6: 1037–56.
- Sakurai, S.N., and A.N. Menezes-Filho. 2008. "Fiscal Policy and Reelection in Brazilian Municipalities." *Public Choice* 137: 301–14
- Sakurai, S.N., and A.N. Menezes-Filho. 2011. "Opportunistic and Partisan Election Cycles in Brazil: New Evidence at the Municipality Level." *Public Choice* 148: 233–47.
- Samuels, D. 1998. "Political Ambition in Brazil, 1945–95: Theory and Evidence." Presented at the 1998 meeting of the Latin American Studies Association, Chicago.
- Samuels, D. 2006. "Source of Mass Partisanship in Brazil." *Latin American Politics and Society* 48: 1–27.
- Shepsle, K.A., R.P. Van Houweling, S.J. Abrams, and P.C. Hanson. 2009. "The Senate Electoral Cycle and Bicameral Appropriations Politics." *American Journal of Political Science* 53: 343–59.
- Snyder, J. 2005. "Detecting Manipulation in U.S. House Elections." University of California, Los Angeles. Mimeo.
- Snyder, J.M., O. Folke, and S. Hirano. 2011. "A Simple Explanation for Bias at the 50-50 Threshold in RDD Studies Based on Close Elections." Harvard University. Mimeo.
- Solé-Ollé, A., and P.Sorribas-Navarro. 2008. "The Effects of Partisan Alignment on the Allocation of Intergovernmental Transfers. Differences-in-differences Estimates for Spain." *Journal of Public Economics* 92: 2302–19.
- Solé-Ollé, A., and P. Sorribas-Navarro. 2009. "Does Partisan Alignment Affect the Electoral Reward of Intergovernmental Transfers?" Universitat de Barcelona. Mimeo.
- Stromberg, D. 2008. "How the Electoral College Influences Campaigns and Policy: The Probability of Being Florida." *American Economic Review* 98: 769–807.
- Veiga, G.L., and M.M. Pinho. 2007. "The Political Economy of Intergovernmental Grants: Evidence from a Maturing Democracy." Public Choice 133: 457–77.
- Vogl, T. 2011. "Race and the Politics of Close Elections." Harvard University. Mimeo.
- Worthington, A.C., and B.E. Dollery. 1998. "The Political Determination of Intergovernmental Grants in Australia." *Public Choice* 94: 299–315.